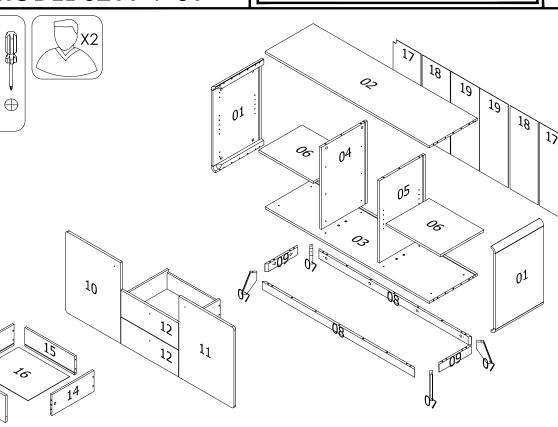
ASSEMBLING GUIDE MODEL 5211-9-01

WARNING! NOT SUITABLE FOR CHILDREN UNDER 3 YEARS. CONTAINS SMALL PARTS.

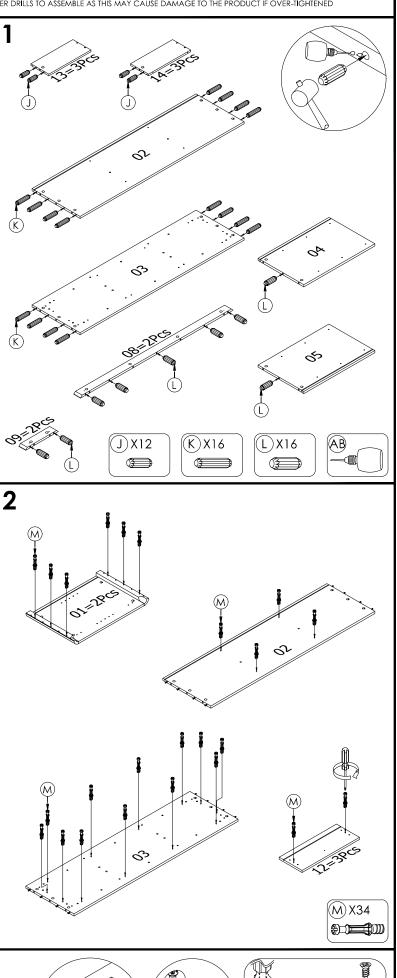
CAUTION MATERIAL USED - LAMINATED MEDIUM DENSITY FIBERBOARD AND PARTICLEBOARD FRAME * TO CLEAN USING SOFT, DRY, CLOTH * DO NOT USE DETERGENT OR CHEMICALS * AVOID CONTACT WITH WATER AND DIRECT SUNLIGHT * TO BE ASSEMBLED ON A SOFT, DRY, CLEAN AND SMOOTH SURFACE * DO NOT USE POWER DRILLS TO ASSEMBLE AS THIS MAY CAUSE DAMAGE TO THE PRODUCT IF OVER-TIGHTENED



А	SIIII>	CSK SCREW M3.5 X 12MM	12
В	comm@united	CSK SCREW M3.5 X 15MM	35
С	() () ()	CSK SCREW M4 X 25MM	4
D	cc.	EURO SCREW M6 X 9MM	12
Е	<i>aace</i>	EURO SCREW M6 X 13MM	8
F		JCBC(W) SCREW M6 X 40MM	20
G	()	JCBC SCREW M6 X 12MM	4
Н		JCN NUT Ø6 X L13MM	4
J		WOOD DOWEL (Ø6 X 20MM)	12
К		WOOD DOWEL (Ø6 X 35MM)	16
L		WOOD DOWEL (Ø8 X 25MM)	16
М	\$- 7== \$111	BOLT-9607 PARALEL NECK DOWEL 24 X 8.5	34
N	Contraction of the second seco	CAM-9499 CAM 3000 15 X 12	28
Р	A.	CAM-9642 CAM 3000 12/13MM	6
Q1	Contraction of the second seco	METAL HINGES (7/8'') W/ SPRING	4
-			

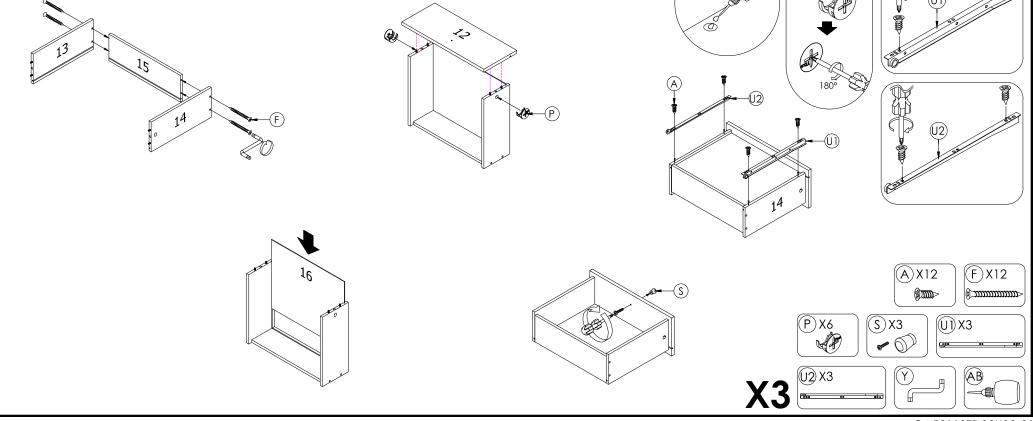
15

Q2	R.S.	HINGES PLATE	4
R	0	PLASTIC LEVELLER(10MM)	4
S	600	9933 WOODEN HDL KNOB (D20, H22) NATURAL= (1PC) WITH SCREW (MC4 X 22MM)= (1PC)	5 SETS
TI	● BO ○ QO 0 ↔	DRAWER SLIDE CR (350MM)	3
T2	6 00 00 000	DRAWER SLIDE CL (350MM)	3
Ul	<u>aŭ 6 89 </u>	DRAWER SLIDE DR (350MM)	3
U2		DRAWER SLIDE DL (350MM)	3
V	C.	t shape metal leg with Adjustable (Ø25 x 145mm)	2 SETS
W		TABLE CORNER BRACKET (5HOLES) (1.5 X 30 X 30 X 50 X 45MM)	4
Х	1)D	METAL ADJUSTABLE SHELF STUD	8
Y		ALLEN KEY M4	1
Z		BACKPLY STOPPER	18
AA	(XXXXXXXX)	WEBBING TAPE (1.2 X 12 X 145 MM)	1
AB		GLUE	4

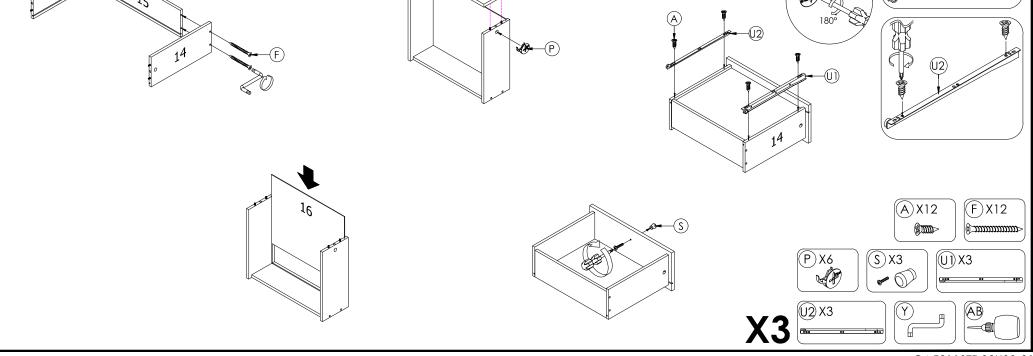


15

3



I



CA5211STD02K00-01

